Studying Civil Society and Social Movements Using Mixed Methods

Dana R. Fisher Professor of Sociology Director of the Program for Society and the Environment University of Maryland

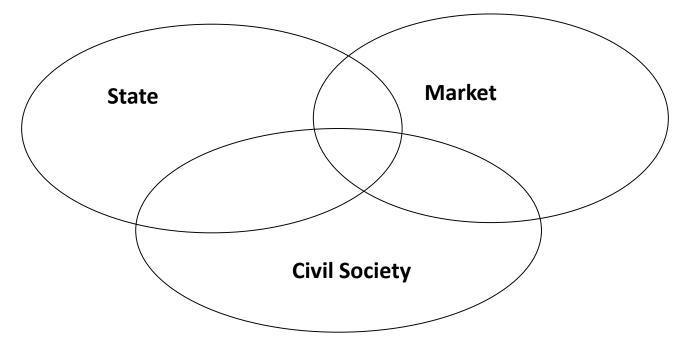


Program for Society and the Environment at the University of Maryland - a Graduate Field Committee



What is Civil Society?

- Civil society is a "self-organized citizenry" (Emirbayer and Sheller 1999)
- Distinguished from "both state and economy" (Cohen and Arato 1994)









Numbers of the Nin Nex Kian shout racial epithetis at the proved from a flatbed traver Sat urday afternoon in itotwood.







Civil Society







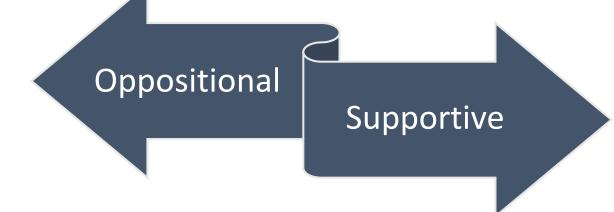


Social Movements as a Civil Society Actor (that we sociologists—and some political scientists—study)

- "Collective challenges [to elites, authorities, other groups or cultural codes] by people with common purposes and solidarity in sustained interactions with elites, opponents and authorities" (Tarrow 1994).
- Research focuses on:
 - Organizational forms professionalized, etc. who makes up the civil society group and how much do they interact with the state or the market (or science)?
 - Action Forms strategies or tactics that range from oppositional to supportive (like lobbying, letter-writing, demonstrating, protesting...
 - Institutional Forms what is the target? (International negotiations, Local community board, McDonald's or something else?)

Two Cases to illustrate research on social movements using mixed methods

Both are types of environmental activism and involve a diversity of actors



- 1. Urban Environmental Stewardship
- 2. The Climate Movement(s)







1. Urban Environmental Stewardship

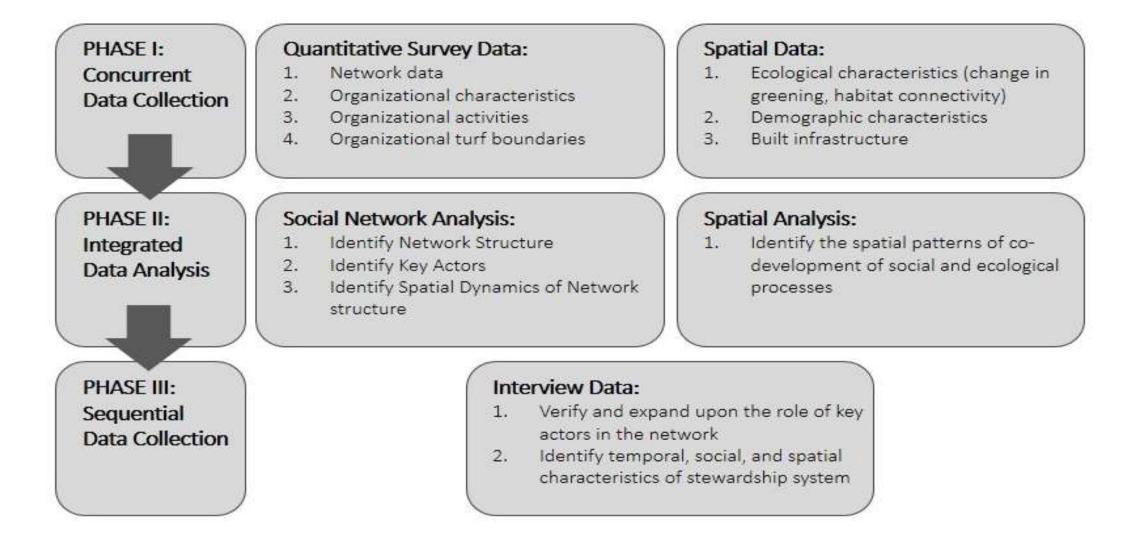
Urban environmental stewards conserve, manage, monitor, advocate for or educate the public about the local environment (Fisher et al. 2007).








Data Collection Flow Chart



STEW-MAP

- Began in 2005 as a partnership with people at the NYC urban field station
- Census of civic groups involved in stewardship activities in NYC
- First wave of research completed in 2007
- Interviews conducted with organizational "nodes"/brokers as part of NSF-funded ULTRA-Ex project to understand organizational history



Comparing Green Space vs Civic Space in NYC

Green Space




Social Space

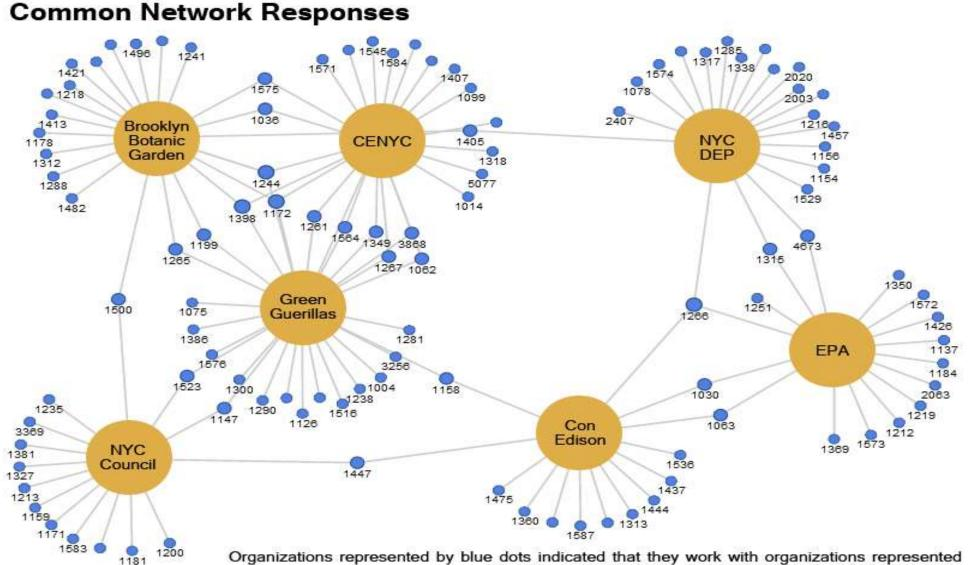


STEW-MAP research is being conducted in New York City, Philadelphia, Baltimore, Seattle, and Chicago. Related projects are underway in San Juan and Los Angeles

How are they Connected?



They tend to connect together by geographic and environmental focus



by gold. In other words, blue dots were survey respondents.

11

Studying Volunteer Stewardship

- Began as part of the NSF ULTRA-Ex funded work in New York City (Fisher PI)
- Looking at volunteer stewards involved in MillionTreesNYC initiative
- Expanded to volunteer stewards working with Casey Trees in Washington, DC and Plant One Million in Philadelphia
- Involves random survey of volunteer tree planters and follow-up interviews

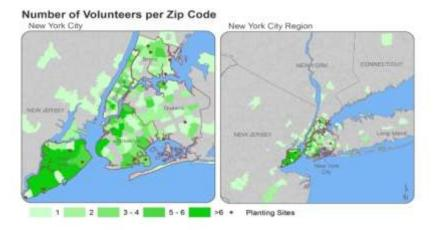
ROUTLEDIGE EXPLORATIONS IN ENVIRONMENTAL STUDIES

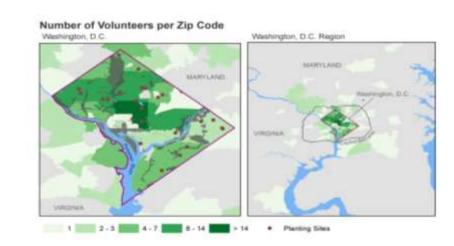
Urban Environmental Stewardship and Civic Engagement

How planting trees strengthens the roots of democracy

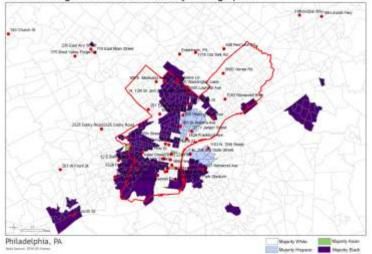
Dana R. Fisher, Erika S. Svendsen and James J.T. Connolly

Geography of Survey Respondents (Home Zip Codes)





Tree Planting Sites and Race/Etnicity Demographics



Comparison of Civic Engagement for Survey Respondents and National Sample Data

| Civic Action | Percent of Philly Stewards | Percent D.C. Stewards | Percent NYC Steward | Percent US Pop |
|---|----------------------------------|-----------------------------|---------------------------|-------------------|
| Signed a petition | 71.1% | 64% | 54.9% | 35.2% |
| Contacted an elected government representative | 44.6% | 44% | 36.1% | 22.3% |
| Attended a public, town, community board, or school meeting | 57.8% | 41% | 39.5% | 24% |
| Participated in a protest | 7.2% | 20% | 12.8% * | 6.1% |
| Contacted the Media to Express Views | 24.1% | 25.2% | 19.0% | 5.1% |
| Gave a speech | 18.1% | 26% | 21.7% | 4.4% |
| Held or ran for public office | 2.4%* | 1%* | 6.5% | .7% |
| Engaged in political discussion on the Internet | 13.3% | 28% | 13.5% | 5.4% |
| Worked for a political party | 13.3% | 11% | 6.5% | 18.7% |

* Indicates NOT statistically significant.









2. The Climate Movement









Civil Society Participation Inside

| | COP-6 | COP-13 | COP-14 | COP-15 | COP-21 |
|-------------------------|--------|--------|--------|--------|-----------|
| | (2000) | (2007) | (2008) | (2009) | (2015) ** |
| | | | | | |
| Total Number of | 6,994 | 10,828 | 9,252 | 30,123 | 28,178 |
| Registrants | 0,004 | 10,020 | 5,252 | 50,125 | 20,170 |
| | | | | | |
| Total Number of NGO | 3,552 | 4,993 | 3,869 | 20,611 | 17,157 |
| Observers | , | , | , | , | , |
| | | | | | |
| Total Number of Parties | 2,195 | 3,508 | 3,958 | 8,041 | 8,273 |
| | | | | | |
| | | | | | |

Random Sampling of the Crowd

- Researchers worked horizontally across the crowd, collecting surveys from every 5th adult participant
- This method allowed researchers to select randomly respondents and to work more quickly and evenly through the massive crowd

Total Completed Surveys: 468 Response Rate: 84%



Where Did Protesters Travel From for the PCM?

- 95% of participants lived in the United States
- 5% of participants traveled internationally



Mexico

• 47% were from the New York City metropolitan / Tri-State area

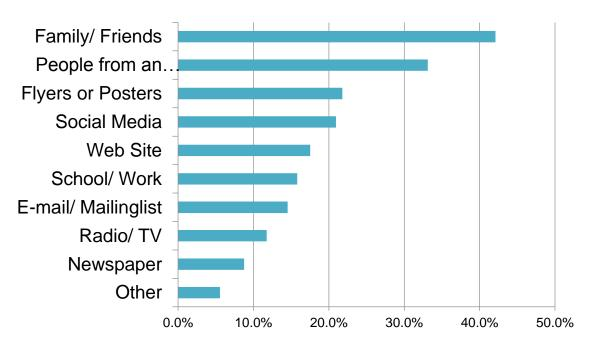
Map of zip codes of participants from the Continental US

How Did Protesters Find Out About the March?

Nearly half of respondents heard about the protest from someone they knew, and about a third indicated that they found out from an organization or group.

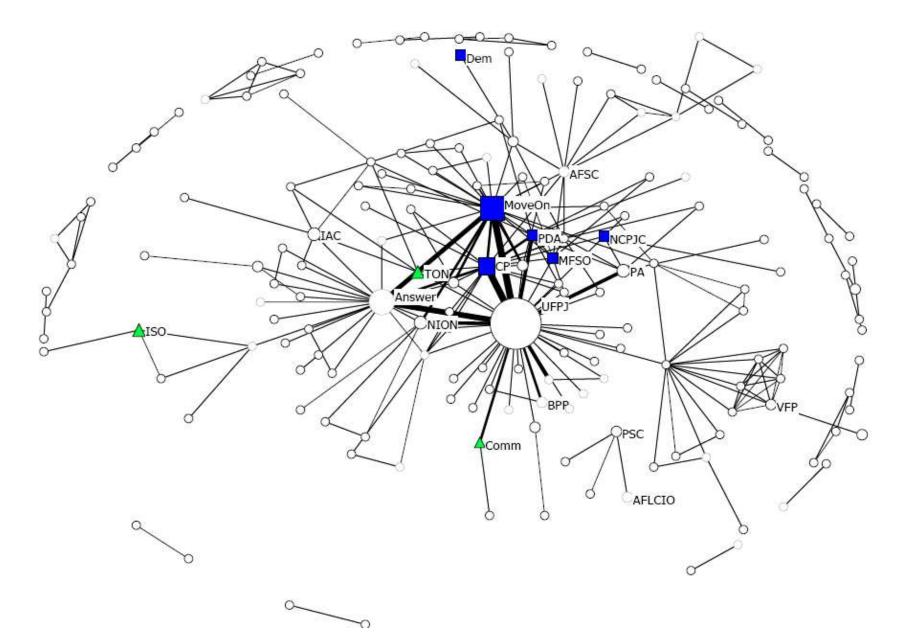
Flyers and posters were the most common non-relational channel, followed by social media sites and websites.





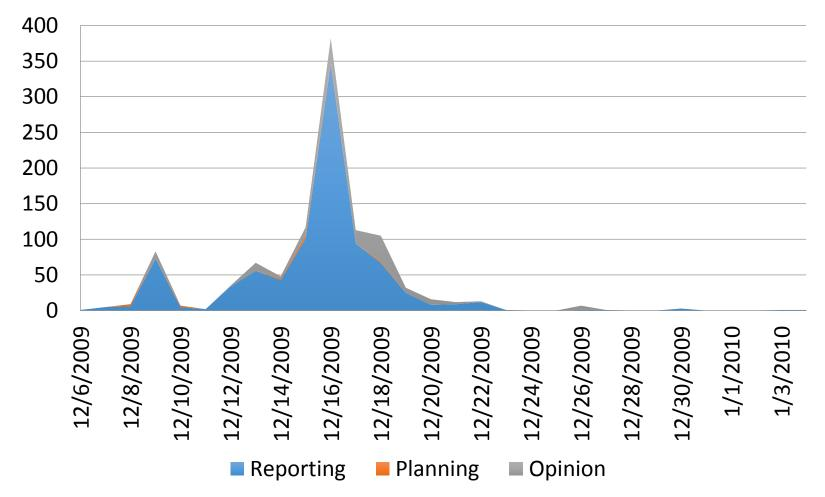
Subway poster advertising the march

Networks of Anti-War Protesters (Heaney and Rojas 2007)



Tweeting about Environmental Activism

Copenhagen Police Tweets



Questions? Comments?

• Selected References:

- Fisher, Dana R., Erika S. Svendsen, and James J.T. Connolly. 2015. Urban Environmental Stewardship and Civic Engagement: How Planting Trees Strengthens the Roots of Democracy. Routledge Press. <u>http://www.routledge.com/books/details/9780415723633/</u>
- Connolly, James J.T., Erika S. Svendsen, Dana R. Fisher, and Lindsay K. Campbell. 2014. "Networked Governance and the Management of Ecosystem Services: The Case of Urban Environmental Stewardship in New York City." *Ecosystem Services.* 10: 187-194.
- Connolly, J. J., Svendsen, E. S., Fisher, D. R., & Campbell, L. K. 2012. Organizing urban ecosystem services through environmental stewardship governance in New York City. *Landscape and Urban Planning*, 1–9.
- Fisher, D. R., Campbell, L. K., & Svendsen, E. S. 2012. The organisational structure of urban environmental stewardship. *Environmental Politics*, 37-41.
- Fisher, Dana R. 2009. "COP-15 in Copenhagen: How the Merging of Movements Left Civil Society Out In the Cold." *Global Environmental Politics*. Volume 10, Number 2: 11-17
- Fisher, Dana R. "On Social Networks and Social Protest: Understanding the Role of Social and Personal Ties in Large-Scale Protest Events" *Research in Social Movements, Conflicts, and Change*. Volume 30: 115-140.